



Power Anytime, Anywhere

Tesla™ Astrapi i Rack Mount 2017 Product Catalog



Power Anytime, Anywhere



Contact Information

For the quickest response to your inquiry, please call us at our Headquarters between 8:30 am and 5 pm EST.

Headquarters -

101 Centerpoint Blvd.
New Castle, DE 19720 USA
Phone: 302-324-8910
Fax: 302-324-8912

Melvin Hardy -

Senior Military Support Representative
melvin.hardy@teslaind.com

Jessica Roberts -

Inside Sales/Customer Service Manager
jessicaroberts@teslaind.com

Michael Wozny -

Customer Service
mikewozny@teslaind.com

General Information -

tesla1@teslaind.com

Western Regional Office -


9475 Double R Blvd. Suite 2,
Reno, NV 89521 USA
Phone: 775-622-8801
Tesla.Reno@teslaind.com

Keith Edwards -

Western Regional Sales Manager
kedwards@teslaind.com

All repairs are performed at Headquarters.
www.teslaind.com • Email: tesla1@teslaind.com

Origin of Tesla™ Astrapi i Series



“ I do not think there is any thrill that can go through the human heart like that felt by the inventor as he sees some creation of the brain unfolding to a success... ”

Nikola Tesla
Electrical Engineer and Inventor

Power Anytime, Anywhere.

The Origins of Tesla's™ Astrapi i Series

The word Astrapi i was taken from the ancient Greek word astrapes (αστραπές) meaning “lightning.” At Tesla™, we thought the reference to lightning was a fitting tribute to our inspiration, inventor Nikola Tesla.

Legend has it that Tesla was born the first seconds of July 10th, 1856 in the midst of a summer lightning storm. A midwife was heard to have said “He’ll be a child of the storm.” His mother’s reply? “No, of light.” And she was exactly right, because he grew up to be known to many as “The man who lit up the world.”

And so, we dedicate our Astrapi i Rack Mount Series to the memory of Nikola Tesla. And with it, we continue the Tesla™ tradition of providing our customers with “Power Anytime, Anywhere.”

Astrapi i Rack Mount Index

Power Supply Module	1-5
Features and Benefits.....	2
LINUX Host Gateway/Ethernet Connections.....	3
Component Views.....	4
Dimensions and Technical Specifications	5
Battery Module	6-9
Features and Benefits.....	7
Component Views.....	8
Dimensions and Technical Specifications	9
Power Distribution Unit.....	10-11
Dimensions and Technical Specifications	11
Flow Chart – Multiple System Configurations.....	12
19” Rack Mount Cabinet Assembly	13-14
Component Views.....	14

Astrapi i Rack Mount Power Supply Module



Power Anytime, Anywhere


The Tesla™ Astrapi i Rack Mount Power Supply Module is expertly engineered as a single source of clean power for data centers and industrial control and communication equipment. The Power Supply Module is capable of delivering 6.3 kVA of reliable, filtered, regulated DC power while operating from single-phase AC power. As always, the unit is backed by a Tesla™ 2-year warranty, a trained support team, and an experienced staff of customer service professionals.

Models:

- **AST100-12** 14.25 V (12 V) @ 400 amps continuous power
- **AST100-24** 28.5 V (24 V) @ 200 amps continuous power
- **AST100-48** 57 VDC (48 V) @ 112 amps continuous power

Features:

- Paralleled ability
- Maintenance-free design
- Conforms to EIA-310 standard
- Fits in a 3U rack space
- Built-in Voltage and Amp Meter with backlighting
- Exceeds MIL-STD-810F/MIL-STD-461
- Single Phase 200-260 VAC 40 Hz - 1 kHz operation
- 99% efficient active power factor correction
- 1% THD (Total Harmonic Distortion)
- Host Gateway running LINUX Operating System
- The ability to measure and regulate current and voltage according to internal temperature
- Communications Interface Connector to connect with Tesla™ Battery Module



Features and Benefits

Digital Volt and Amp Meter

The DVAM provides measurements for the DC Output Voltage and Amperage between zero and 200 amps. This built-in meter allows the end user to monitor system output power consumption.

AC Input and DC Output Circuit Breakers

The AC Input Circuit Breaker serves as a power “On/Off” switch for the AC Input. The breaker also protects the system by tripping when the AC Input exceeds 35 amps continuous. The DC Output Circuit Breaker serves as a power “On/Off” switch for the DC Output. The breaker also protects the system by tripping when the DC Output exceeds 120 amps continuous.

AC Input

The AC Input accepts 200-260 VAC Single Phase, 40 Hz - 1 kHz.

Cooling Fans

Smart Cooling Technology utilizes active temperature monitoring for quiet and efficient heat dissipation.

DC Output

The DC Output safely provides 57 VDC @ 112 amps of clean, regulated power for the operation of delicate equipment. An optional second DC Output can be added to interface with the Tesla™ Power Distribution Unit (PDU) if the Single Power Distribution System (Extended Capacity) meets your needs. See the Multiple System Configuration Flowchart for an illustration.

Interface Connector

Allows for communications between the Tesla™ Battery Module and the Tesla™ Power Supply Module.

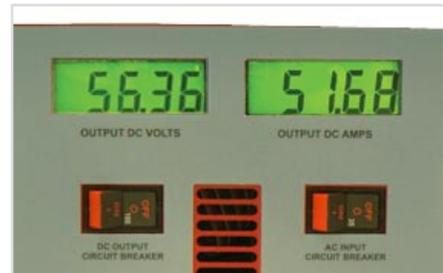


Figure 1: Digital Volt / Amp Meter, 120 DC Output (left) and AC Input Circuit Breaker (right)



Figure 2: AC Input and Cooling Fan



Figure 3: DC Outputs (shown with optional second output)



Figure 4: Interface Connector

LINUX Host Gateway/Ethernet Connections

LINUX Host Gateway

The Astrapi i Power Supply Module is a Host Gateway running a LINUX operating system. The Astrapi i System communicates through a SSH (Secure Shell) running 128-bit encryption to allow for secure communication between the host and the server. The encryption provides confidentiality and integrity of data over an unsecured network.

The system can be accessed via a host computer, a remote laptop, or secure web page. Access to the system can be controlled with passwords and certificates. The LINUX Host Gateway also runs a POP SMTP to send out status emails.



Ethernet Connections

LAN Connection


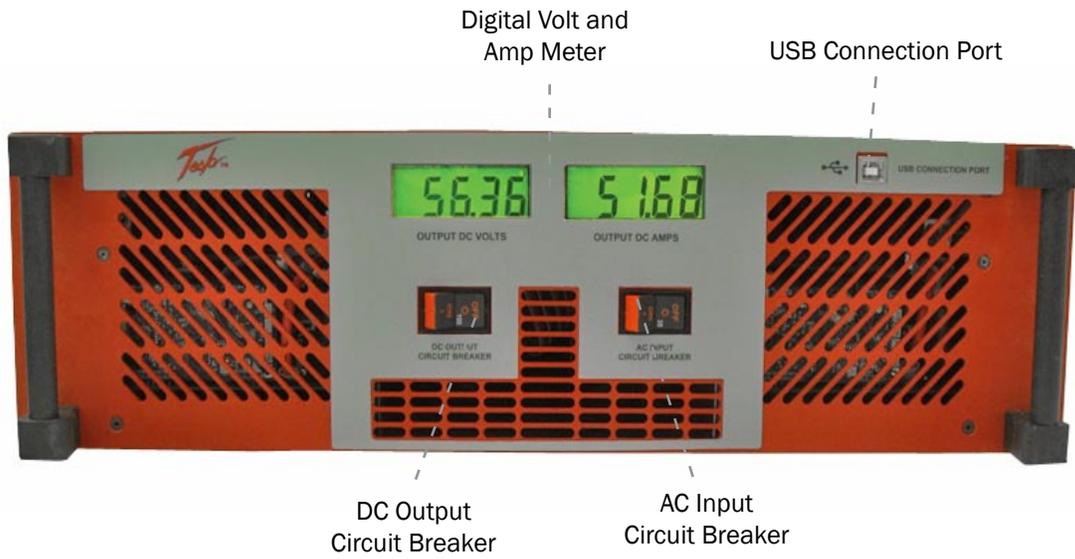
The Astrapi i Power Supply Module's LAN connection uses a DHCP server to connect multiple servers so that the rack functions as its own LAN. A DHCP server assigns IP addresses dynamically, while a DNS server allows you to assign individual names to the nodes in the rack.

WAN Connection

The Module's embedded host WAN connection provides a gateway to the internet and access to each LAN. The WAN connection also allows the user to access the ILO KVM through a SSH socket to control the system remotely.



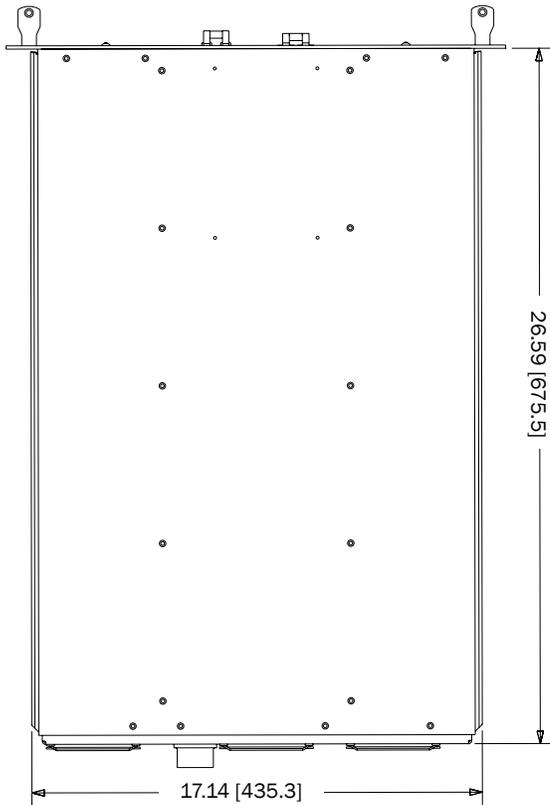
Component Views



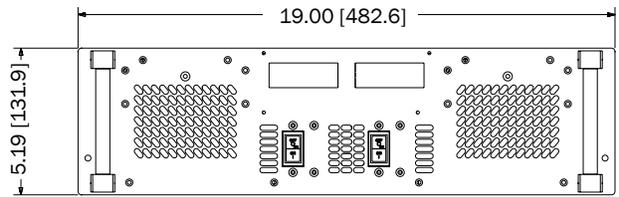
Powder Coated Aluminum Chassis



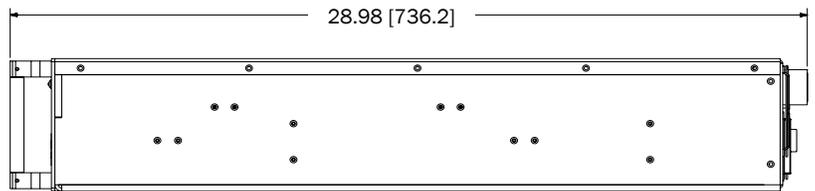
Dimensions and Technical Specifications



Top View



Front View



Side View

Technical Specifications:

Storage Temperature	-65°C - +60°C (-85°F - 140°F)
Operating Temperature	-40°C - +60°C (-40°F - 140°F)
DC Output - Continuous	14.25 VDC @ 400 amps 28.5 VDC @ 200 amps 57 VDC @ 112 amps
AC Input Power	200-260 VAC, 40Hz-1kHz, 35 amps max.
Active Power Factor Correction	99% Efficiency 1% THD (Total Harmonic Distortion)
Vibration	Exceeds MIL-STD-810F
Weight	56 lbs (25.40 kg)

Astrapi i Rack Mount Battery Module



Power Anytime, Anywhere


The Tesla™ Astrapi i Rack Mount Battery Module provides an efficient source of clean backup power for industrial control and communication equipment. Depending upon the model, the Battery Module uses two, four, or eight lead acid dry cell batteries to provide reliable DC power that will run, protect, and ultimately extend the life of equipment when power is lost. As always, the unit is backed by a Tesla™ 2-year warranty, a trained support team, and an experienced staff of customer service professionals.

Features:

- Maintenance-free design
- Dry Cell Batteries are not prone to Memory Effect
- Exceeds MIL-STD-810F/MIL-STD-461
- Fits in 3U rack space
- Conforms to EIA-310 standard
- Load shedding ability
- DC output capable of delivering up to 48 Volts at 46 amp hours (depending on model)
- Communications Interface to connect with other Tesla™ Astrapi i Modules

Models: (see specific configurations in technical specifications section)

Batteries	12 Volt	24 Volt	48 Volt
4 Batteries	AST400-12	AST400-24	AST400-48
8 Batteries	AST800-12	AST800-24	AST800-48



Features and Benefits

Push To Test Button

The Push to Test Button can be pushed to determine the load capacity of the power cells. This allows the user to determine if there is enough power to operate equipment in a backup capacity.

Status Meter

The Charge Status Meter gives a visual indication of the power cells' charge state. Easy to understand color coding makes it simple to see whether the power cells are fully charged, at half power, or low.




Figure 1: Push to Test/Status Meter

DC Output Circuit Breaker or DC Output ON/Off Buttons

Depending on the Model, the DC Output Circuit Breaker or the DC Output On/Off Buttons serve as a power "On/Off" switch for the Battery Module. The breaker also protects the system by tripping when the DC Output exceeds the recommended amperage – which varies depending on the model. See Battery Module Configurations for details.




Figure 3: DC Output Circuit Breaker or DC Output On/Off Buttons

DC Output and Interface Connector

Depending upon the model, the DC Output safely provides up to 46 amp hrs. @ 48 VDC. An optional second DC Output can also be added to meet specific power needs.

The Interface Connector works in conjunction with the Power Supply Module to monitor the PSM's state of charge.

The Interface Connector also protects the batteries by shutting off the Battery Module when the batteries are at 20% charge. The batteries are then recharged and the module reengages when the batteries are at 80% charge.




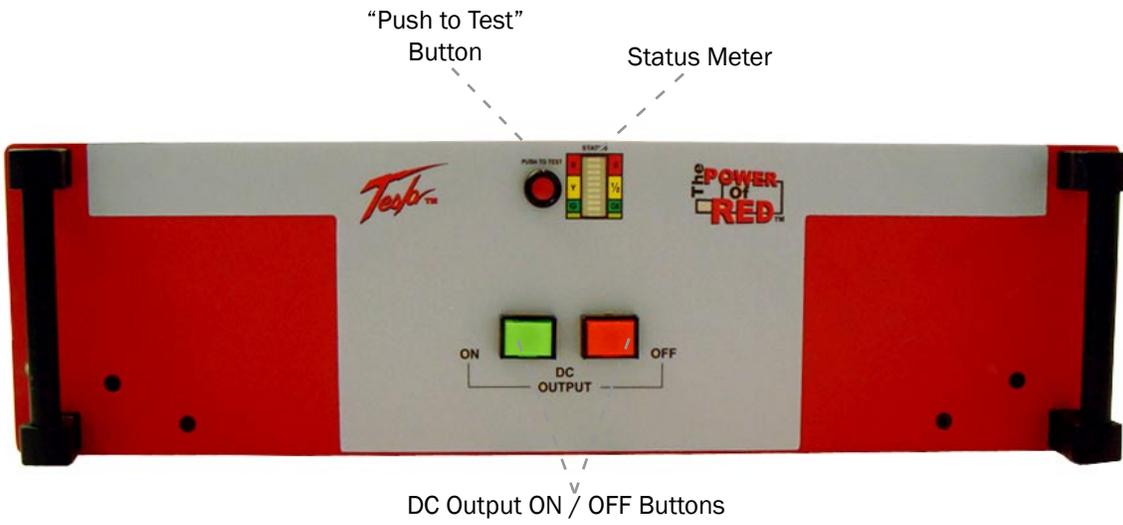
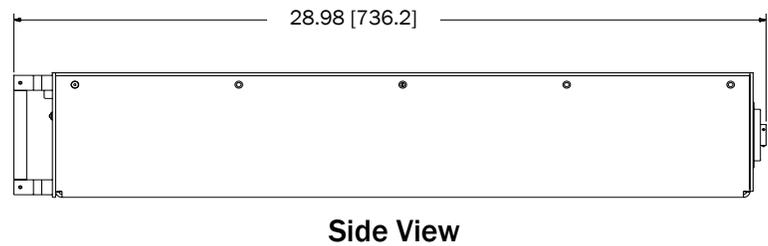
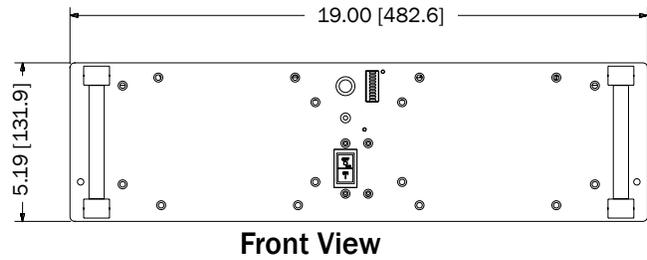
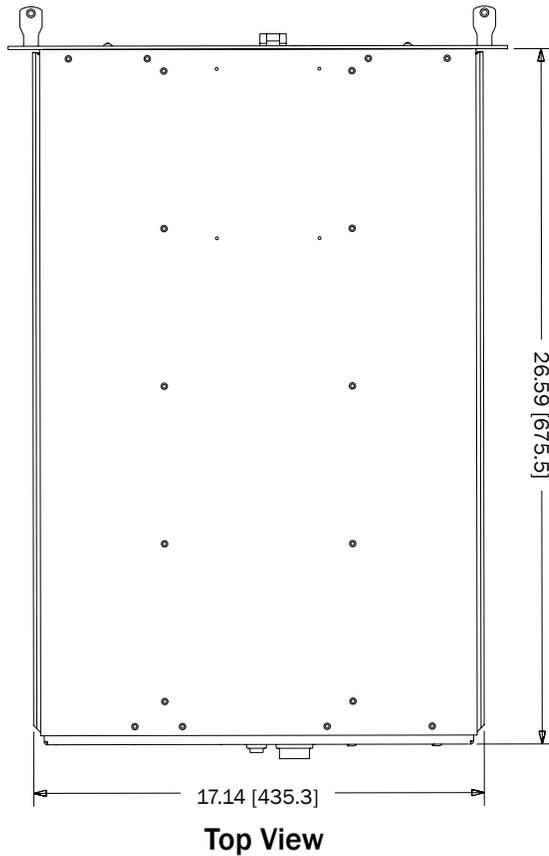


Figure 4: Interface Connector (center) and optional Dual DC Outputs

Component Views



Dimensions and Technical Specifications



Technical Specifications:

Storage Temperature	-65 °C - +60 °C (-85 °F - 140 °F)
Operating Temperature	-40 °C - +60 °C (-40 °F - 140 °F)
Vibration	Exceeds MIL-STD-810F
Weight	99.5 lbs. (45.13 kg) - with 4 batteries 186 lbs. (84.59 kg) - with 8 batteries

Battery Module Configurations:

4 Batteries		
Volts	Amp Hours	Watt Hours
12	92	1104
24	46	1104
48	23	1104

8 Batteries		
Volts	Amp Hours	Watt Hours
12	184	2208
24	92	2208
48	46	2208

Astrapi i Rack Mount Power Distribution Unit

The AST300-001 Tesla™ Rack Mount Power Distribution System is designed as a flexible solution that combines power distribution and system monitoring in one complete system. When used in conjunction with the Tesla™ Rack Mount Power Supply Module, the optional components and accessories make it simple to configure this system to meet your specific power needs. Plus, our modular design easily accommodates load expansion or relocation.



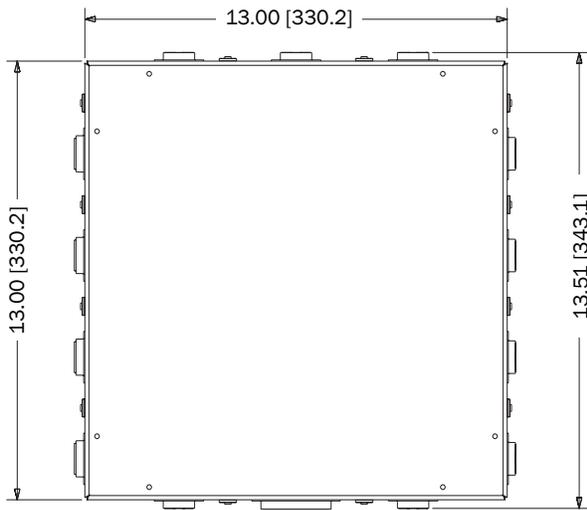
Power Anytime, Anywhere

Features:

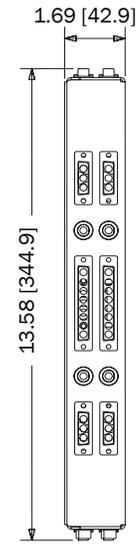
- Maintenance-free design
- Exceeds MIL-STD-810F/MIL-STD-461
- Supplies power for up to 25 output connections
- Conforms to EIA-310 standard



Dimensions and Technical Specifications




Front View



Side View

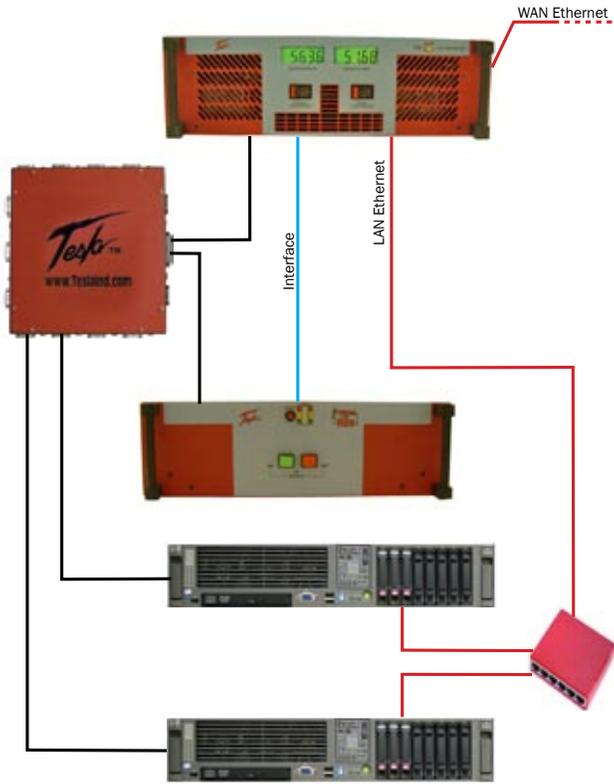
Technical Specifications:

Storage Temperature	-65 °C - +60 °C (-85 °F - 140 °F)
Operating Temperature	-40 °C - +60 °C (-40 °F - 140 °F)
Vibration	Exceeds MIL-STD-810F
Weight	18 lbs. (8.16 kg)

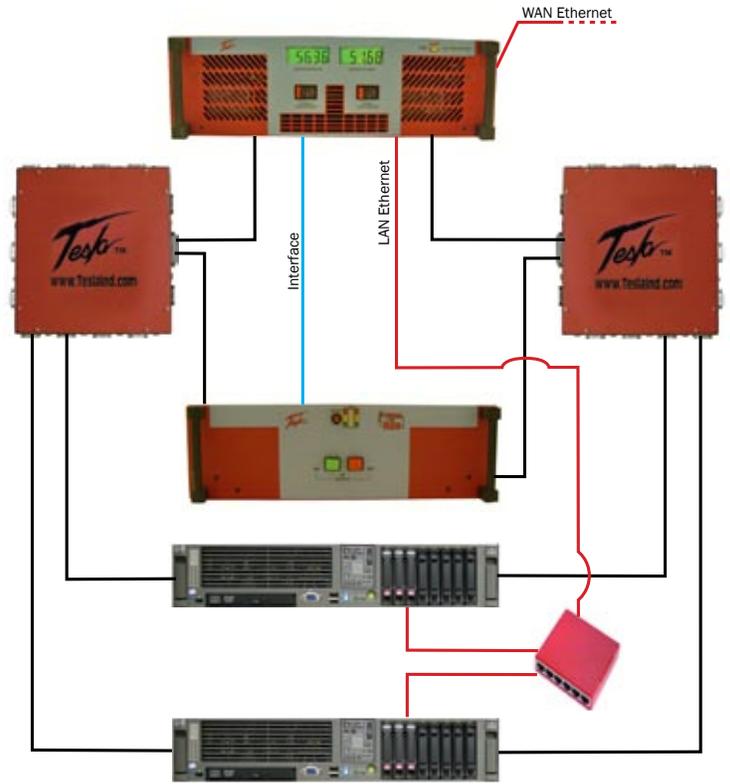


Tesla's™ Rack Mount Power Distribution Unit supplies power for up to 25 output connections.

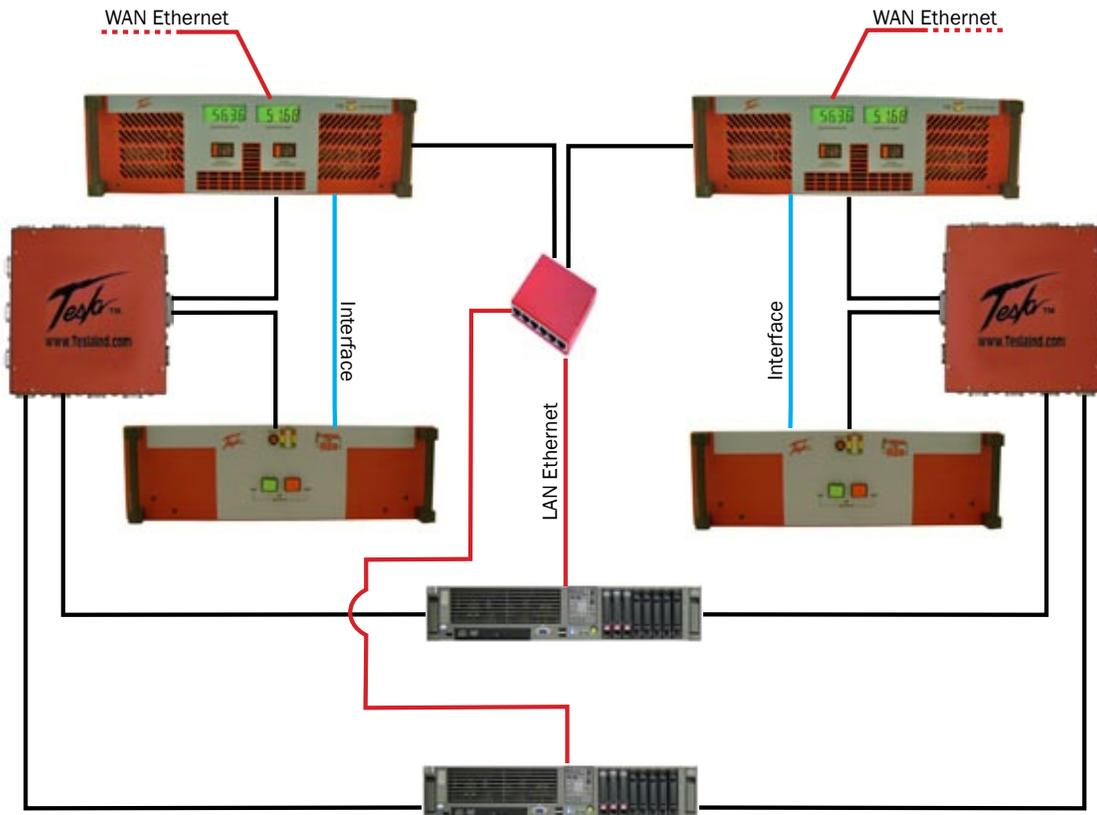
Flow Chart -- Multiple System Configurations



Single Power Distribution System



Single Power Distribution System
Extended Capacity



Dual Power Distribution System

Astrapi i Rack Mount 19" Rack Mount Cabinet Assembly



The Tesla™ 19" Rack Mount Cabinet Assembly 18U (AST500-18U) is designed as an organized solution for containing and securing Astrapi i Power Supplies and Battery Modules.

Power Anytime, Anywhere

Models:

- **AST500-18U**

Features:

- Swivel Casters.
- Overhead eye hooks.
- Cabinet doors are ventilated for better air flow.
- Designed to hold six Astrapi i Rack Mount Modules.
- Stainless Steel and Aluminum Construction.

Dimensions	38.29" L x 23.43" W x 46.54" H 972.57 mm x 595.12 mm x 1182.12 mm
Weight	249 lbs (112.94 kg)
Warranty	2 Years (3 Year Optional)



Component Views



Rack Mount Cabinet Assembly Shown with Modules





Tesla™ Products

Tesla™ **Ground Power Unit (GPU)** is a reliable, quick, and safe system built with the latest non-hazardous, dry-cell technology. Tesla™ GPUs make it easy to operate, maintain, or start a vehicle or aircraft anytime, anywhere. They deliver clean and filtered 12 or 24 VDC power to keep your most critical systems ready for any circumstance. GPUs are maintenance-free, repairable, and backed by a 2-year warranty with an intelligent charger built into the system. It is easy to find the Tesla™ product that is right for you in our diverse product line.



Tesla™ **Micro Power Unit (MPU) Aviation Battery System** is a complete battery system, not just a battery. The battery function is incorporated with an intelligent charging system and AC-DC converter. Tesla™ MPU's provide unmatched power and flexibility while eliminating the hassles normally associated with aviation batteries and battery maintenance.



TI450 Series Battery Charger/Conditioner is a system that will rapidly recharge any 12 or 24 volt battery.

A Tesla™ **Power Inverter System** is an advanced piece of equipment and an ideal method of converting 20-30 VDC to pure usable 120/240 VAC voltage.




The Tesla™ **Digital Volt/Amp Meter (DVAM)** is a high DC power measuring solution providing measurements for large voltage ranges and amperage draws between zero and 2,000.



Visit us online at www.teslainsd.com for our complete line of products and accessories, including Cable Assemblies, Transformers, DC Power Supplies, Clean Power Solutions for Data Centers, and more.





The
POWER
of
RED™



Tesla™ Industries, Inc. • **Headquarters:** 101 Centerpoint Blvd. New Castle, DE 19720
www.teslaind.com • Ph: 302-324-8910 • Fax: 302-324-8912 • Email: tesla1@teslaind.com
Western Regional Office: 9475 Double R Blvd. Suite 2, Reno, NV 89521 USA • Ph: 775-622-8801